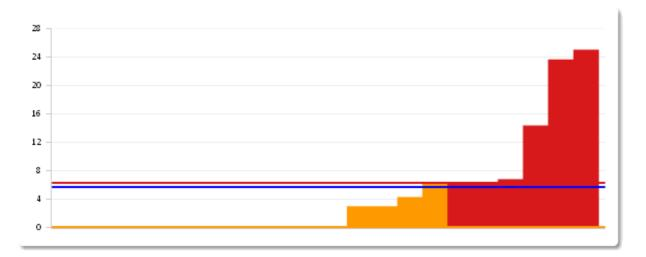
Education Benchmarking Indicators for the Financial Year 2012/13

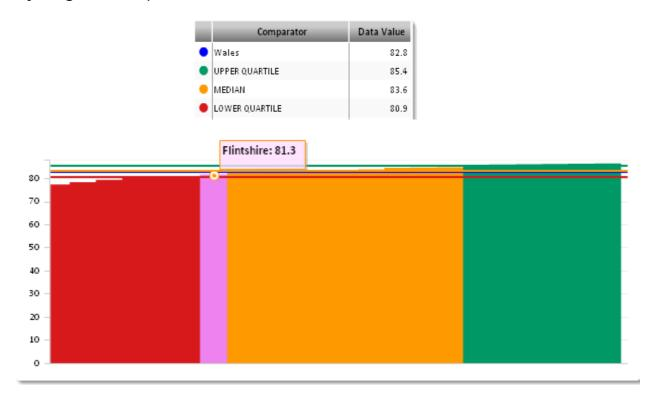
It should be noted that the performance attained isbased on the Summer 2012 results and that of the indicators to be reported as part of the Improvement Plan, only 4 are in the National Performance Management Framework.

EDU/002ii – The percentage of learners (in local authority care) leaving education without a recognised qualification – Flintshire was among the best performers (green) with performance of 0%

	Comparator	Data Value
•	Wales	5.7
•	UPPER QUARTILE	0.0
•	MEDIAN	0.0
•	LOWER QUARTILE	6.2

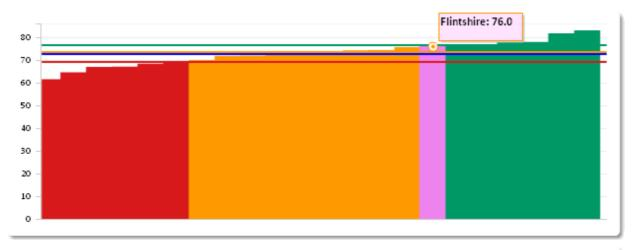


EDU/003 – The percentage of learners achieving the Core Subject Indicator at Key Stage 2– Best performer achieved 86.4%

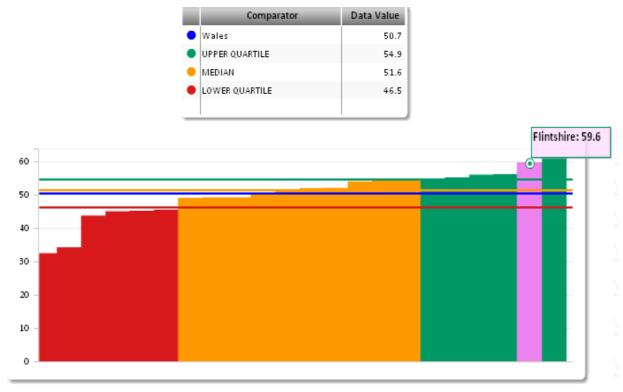


EDU/004– The percentage of learners achieving the Core Subject Indicator at Key Stage 3– Best performer achieved (83.0%)

	Comparator	Data Value
•	Wales	72.7
•	UPPER QUARTILE	76.6
•	MEDIAN	73.5
•	LOWER QUARTILE	69.1



EDU/017 – The percentage of learners achieving the Level 2 Threshold inclusive of Mathematics and English and/or Welsh 1st Language – Best performer achieved 61.5%



ì